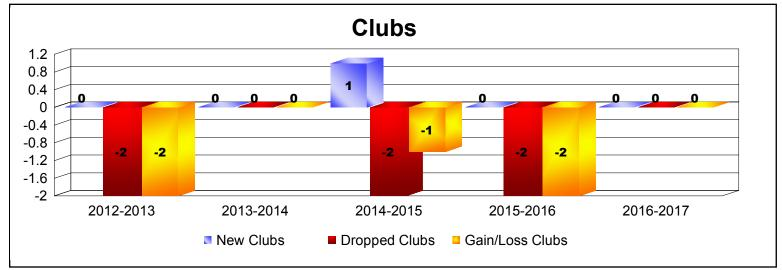
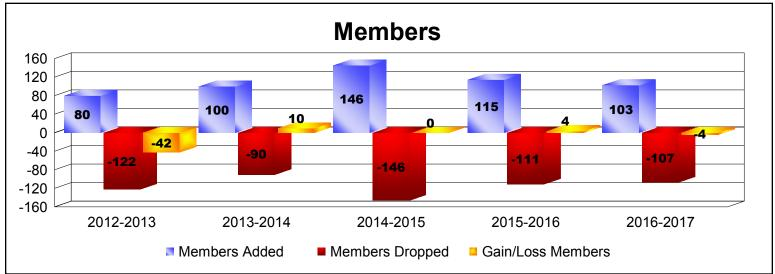
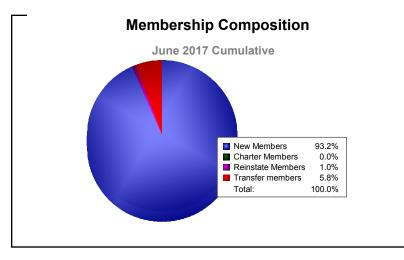
District 33 N

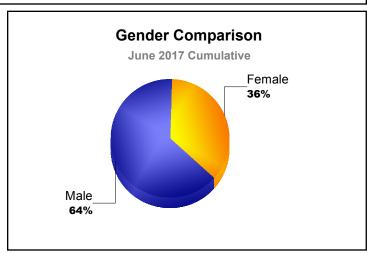
As of June 2017 Cumulative

Year	New Clubs	Dropped Clubs	Gain/ Loss Clubs	New Members	Charter Members	Reinstate Members	Transfer Members	Total Member Added	Total Members Dropped	Gain/ Loss Members
2012-2013	0	-2	-2	74	0	2	4	80	-122	-42
2013-2014	0	0	0	88	1	4	7	100	-90	10
2014-2015	1	-2	-1	113	23	3	7	146	-146	0
2015-2016	0	-2	-2	94	7	4	10	115	-111	4
2016-2017	0	0	0	96	0	1	6	103	-107	-4
Average	0	-1	-1	93	6	3	7	109	-115	-6









MBR0065 Page 1 of 1 7/21/2017 12:48:48PM